

- COTTON
- COCUDAKL
- KAPAS

Kedia Stock & Commodities Research Pvt. Ltd.





#### **Cotton Complex**

| Commodity   | Expiry    | Open     | High     | Low      | Close    | % Change |
|-------------|-----------|----------|----------|----------|----------|----------|
| COTTONCANDY | 30-Sep-24 | 57940.00 | 57940.00 | 56600.00 | 56650.00 | -2.31    |
|             |           |          |          |          |          |          |
| COCUDAKL    | 20-Aug-24 | 2,977.00 | 2,982.00 | 2,865.00 | 2,925.00 | -1.98    |
| COCUDAKL    | 20-Sep-24 | 3,100.00 | 3,111.00 | 3,005.00 | 3,059.00 | -1.73    |
|             |           |          | 1        |          |          |          |
| KAPAS       | 30-Apr-25 | 1,613.00 | 1,613.50 | 1,600.00 | 1,606.50 | -0.77    |

#### **International Rates**

| Commodity       | Price    | Open     | High     | Low      | % Chg |
|-----------------|----------|----------|----------|----------|-------|
| US COTTON       | 68.32    | 68.83    | 68.83    | 68.24    | -0.57 |
| ZCE COTTON      | 14575.00 | 14590.00 | 14645.00 | 14505.00 | -0.34 |
| ZCE COTTON YARN | 20300.00 | 20300.00 | 20300.00 | 20300.00 | 0.00  |
| USDINR          | 83.78    | 83.84    | 83.75    | 83.81    | 0.01  |


Cotton candy prices decreased by 2.31% to 56,650 on profit booking following recent gains. The decline in prices is partly attributed to reduced cotton cultivation in key Indian states. Punjab, Haryana, and Rajasthan have collectively reported only 10.23 lakh hectares under cotton this year, a significant drop from last year's 16 lakh hectares. Specifically, Punjab has seen a drastic reduction to 97,000 hectares, a steep decline from the normal 7.58 lakh hectares of the 1980s and 1990s. Rajasthan's cotton area has nearly halved from 8.35 lakh hectares last year to 4.75 lakh hectares this year, while Haryana has reduced its cotton cultivation from 5.75 lakh hectares to 4.50 lakh hectares in 2024. Support for cotton candy prices also comes from delayed shipments from the US and Brazil, boosting demand for Indian cotton from mills in neighboring countries. Additionally, firm cottonseed prices are supporting cotton prices despite the commencement of sowing in southern Indian states like Karnataka, Telangana, and Andhra Pradesh, which have begun receiving monsoon rains. The 2024/25 US cotton projections indicate higher beginning and ending stocks compared to the previous month, with projected production, domestic use, and exports remaining unchanged. Technically, the market is experiencing fresh selling pressure, as evidenced by a 96.97% increase in open interest, settling at 65 while prices dropped by 1,340 rupees. Cotton candy is currently finding support at 56,180, with further testing possible at 55,720 levels. Resistance is expected at 57,520, and a move above this level could see prices testing 58,400.

Disclaimer: http://bit.ly/2ziDavw

kediaadvisory.com











### **Spot Rates**

| Commodity    | Location | Price     | % Chg |
|--------------|----------|-----------|-------|
| 29 mm Cotton | राजकोट   | 27,526.10 | -0.49 |
| 29 mm Cotton | कादी     | 27,488.75 | -0.17 |

## **Open Interest Snapshot**

| Commodity   | Expiry    | % Change | % Oi Change | Oi Status     |
|-------------|-----------|----------|-------------|---------------|
| COTTONCANDY | 30-Sep-24 | -2.31    | 96.97       | Fresh Selling |

#### **Technical Chart**



### SELL COTTONCANDY SEP @ 56800 SL 57000 TGT 56400-56200. MCX

# **Trading Levels**

| Commodity   | Expiry    | Close    | R2       | R1       | PP       | \$1      | \$2      |
|-------------|-----------|----------|----------|----------|----------|----------|----------|
| COTTONCANDY | 30-Sep-24 | 56650.00 | 58400.00 | 57520.00 | 57060.00 | 56180.00 | 55720.00 |

Disclaimer: http://bit.ly/2ziDavw

@kediaadvisory









### **Spot Rates**

| Commodity           | Location | Price    | % Chg |
|---------------------|----------|----------|-------|
| Cotton Seed Oilcake | आकोला    | 2,966.35 | -0.01 |
| Cotton Seed Oilcake | कादी     | 3,035.55 | -1.03 |

#### **Open Interest Snapshot**

| Commodity | Expiry    | % Change | % Oi Change | Oi Status     |
|-----------|-----------|----------|-------------|---------------|
| COCUDAKL  | 20-Aug-24 | -1.98    | 1.53        | Fresh Selling |
| COCUDAKL  | 20-Sep-24 | -1.73    | 1.14        | Fresh Selling |

### **Technical Chart**




### SELL COCUDAKL AUG @ 2950 SL 2990 TGT 2900-2860. NCDEX

### **Trading Levels**


| Commodity | Expiry    | Close    | R2      | R1      | PP      | \$1     | \$2     |
|-----------|-----------|----------|---------|---------|---------|---------|---------|
| COCUDAKL  | 20-Aug-24 | 2,925.00 | 3041.00 | 2924.00 | 2924.00 | 2866.00 | 2807.00 |
| COCUDAKL  | 20-Sep-24 | 3,059.00 | 3164.00 | 3058.00 | 3058.00 | 3005.00 | 2952.00 |

Disclaimer: http://bit.ly/2ziDavw











### **Spot Rates**

| Commodity | Location | Price    | % Chg |
|-----------|----------|----------|-------|
| Kapas     | राजकोट   | 1,497.95 | -0.95 |
| Kapas     | कादी     | 1,512.25 | 0.83  |

#### **Open Interest Snapshot**

| Commodity | Expiry    | % Change | % Oi Change | Oi Status     |
|-----------|-----------|----------|-------------|---------------|
| KAPAS     | 30-Apr-25 | -0.77    | -0.12       | Fresh Selling |

### **Technical Chart**



# SELL KAPAS APR @ 1615 SL 1630 TGT 1600-1590. NCDEX

### **Trading Levels**

| Commodity | Expiry    | Close    | R2      | R1      | PP      | <b>S</b> 1 | S2      |
|-----------|-----------|----------|---------|---------|---------|------------|---------|
| KAPAS     | 30-Apr-25 | 1,606.50 | 1620.00 | 1614.00 | 1607.00 | 1601.00    | 1594.00 |

Disclaimer: http://bit.ly/2ziDavw

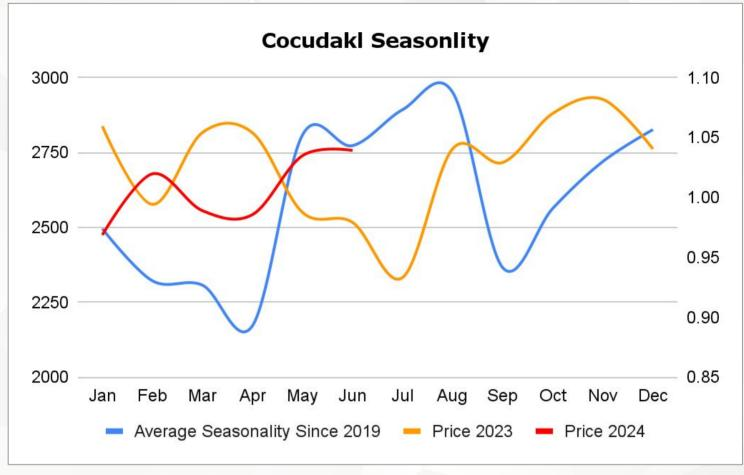


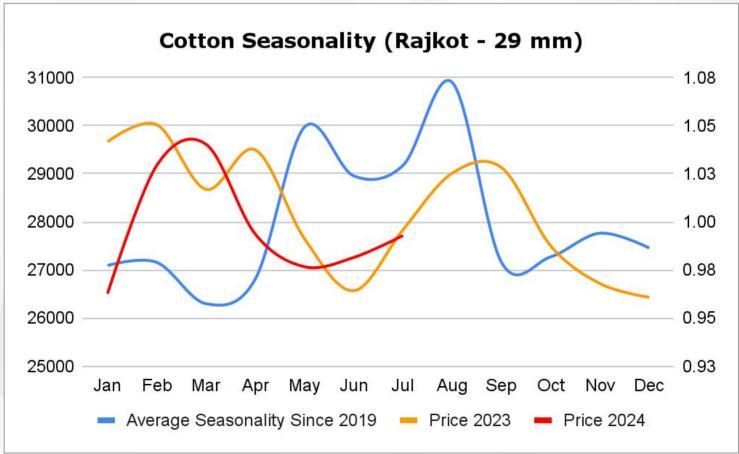













Disclaimer: http://bit.ly/2ziDavw











This Report is prepared and distributed by Kedia Stocks & Commodities Research Pvt Ltd. Our SEBI REGISTRATION NUMBER - INH000006156. for information purposes only. The recommendations, if any, made herein are expressions of views and/or opinions and should not be deemed or construed to be neither advice for the purpose of purchase or sale through KSCRPL nor any solicitation or offering of any investment /trading opportunity. These information/opinions/ views are not meant to serve as a professional investment guide for the readers. No action is solicited based upon the information provided herein. Recipients of this Report should rely on information/data arising out of their own investigations. Readers are advised to seek independent professional advice and arrive at an informed trading/investment decision before executing any trades or making any investments. This Report has been prepared on the basis of publicly available information, internally developed data and other sources believed by KSCRPL to be reliable. KSCRPL or its directors, employees, affiliates or representatives do not assume any responsibility for or warrant the accuracy, completeness, adequacy and reliability of such information/opinions/ views. While due care has been taken to ensure that the disclosures and opinions given are fair and reasonable, none of the directors, employees, affiliates or representatives of KSCRPL shall be liable for any direct, indirect, special, incidental, consequential, punitive or exemplary damages, including lost profits arising in any way whatsoever from the information/opinions/views contained in this Report. The possession, circulation and/or distribution of this Report may be restricted or regulated in certain jurisdictions by appropriate laws. No action has been or will be taken by KSCRPL in any jurisdiction (other than India), where any action for such purpose (s) is required. Accordingly, this Report shall not be possessed, circulated and/ or distributed in any such country or jurisdiction unless such action is in compliance with all applicable laws and regulations of such country or jurisdiction. KSCRPL requires such a recipient to inform himself about and to observe any restrictions at his own expense, without any liability to KSCRPL. Any dispute arising out of this Report shall be subject to the exclusive jurisdiction of the Courts in India.



# **KEDIA STOCKS & COMMODITIES RESEARCH PVT LTD**

Mumbai, India

SEBI REGISTRATION NUMBER - INHO00006156

For more details, please contact: +91 93234 06035 / 96195 51022

Email: info@kediaadvisory.com

Regd.Off.: 1, 2, 3 & 4, 1st Floor, Tulip Bldg, Flower Valley Complex, Khadakpada Circle, Kalyan-(W), Mumbai-421301